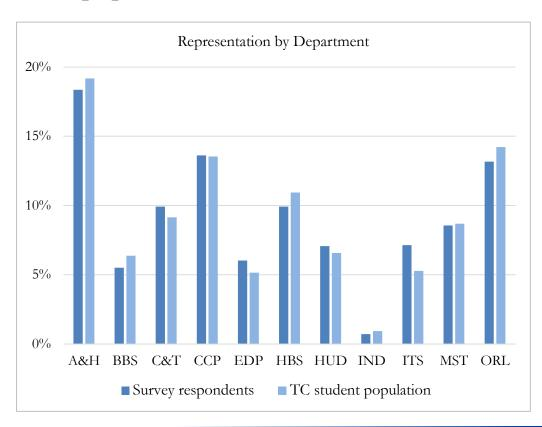


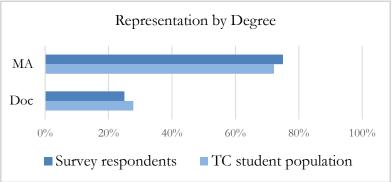
The Enrolled Student Survey

- This survey collects general feedback about student satisfaction and engagement to illustrate how TC students interact with the wider TC community.
- The survey is administered twice a year during the Fall and Spring semesters. The survey asks a series of core questions and includes semester-specific additions.
- The Spring 2017 version included items speaking to several TC offices, including Residential Life, the Graduate Writing Center, and Student Affairs.
- There were 1,543 responses to the Spring 2017 survey.

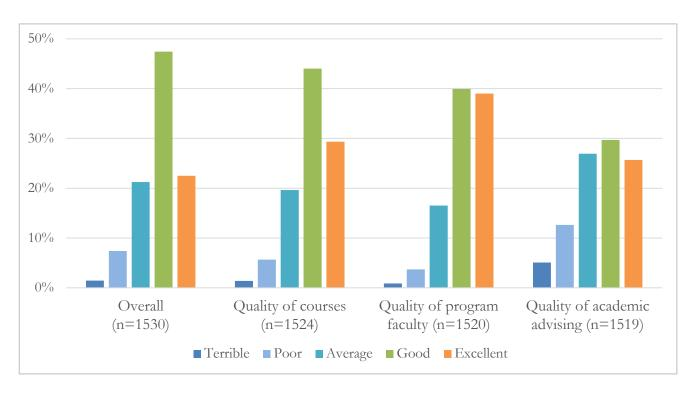
How representative were the survey respondents of the total enrolled population?

• Survey respondents were representative of the total enrolled population by several measures, including department and degree.





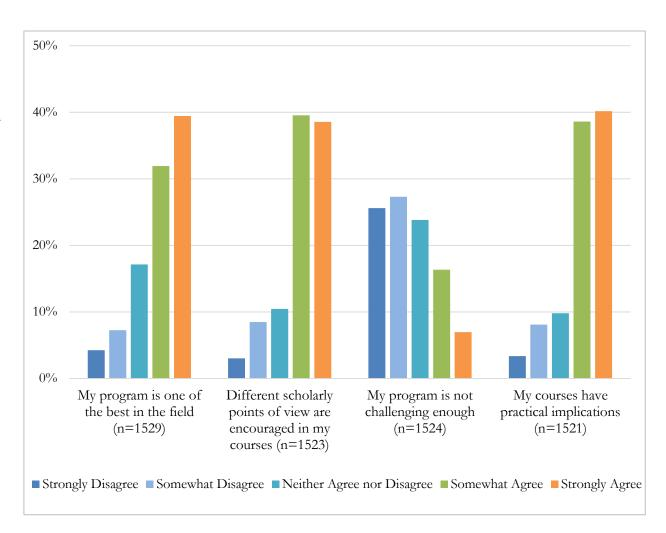
Student Satisfaction



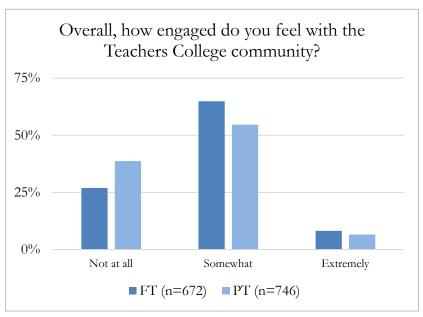
- The majority of respondents indicated satisfaction across all items.
- More than 75% of respondents indicated that the quality of courses and quality of faculty and were either good or excellent.
- A small percentage of respondents (<10%) expressed dissatisfaction with their overall experience at TC.

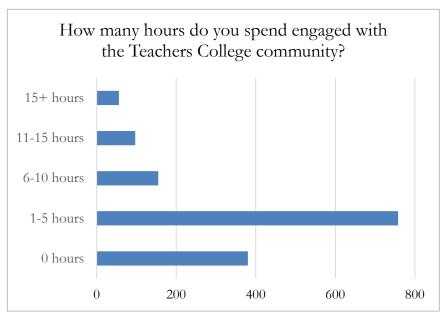
Student Perceptions of Program Quality

- Over 70% of respondents viewed their program as one of the best in the field.
- The majority (nearly 80%) of respondents reported that different scholarly view points are encouraged in their courses and that their coursework also has practical implications.



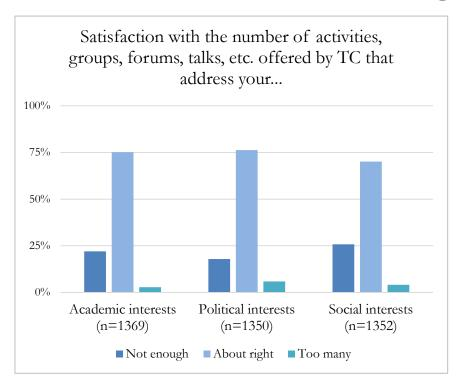
Student Engagement

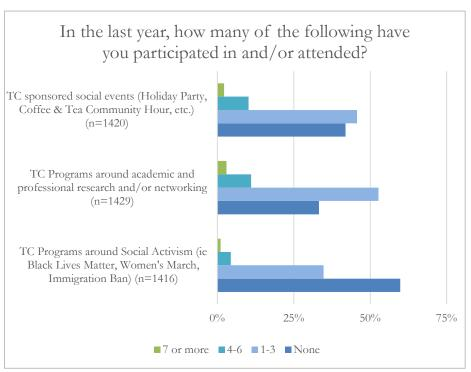




- The majority of respondents (50%+) reported feeling "somewhat engaged" with the TC community, while over 25% indicated that they did not feel connected with the TC community at all.
- Comparing full-time and part-time students, a greater percentage of part-time respondents indicated they were "not at all" engaged with the TC Community.
- Most respondents reported spending about 1-5 hours each week engaged with TC.

Event Offerings and Attendance



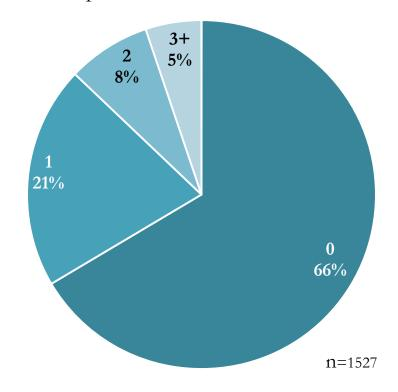


- A majority of respondents (+70%) indicated that the number of events organized at TC for their academic interest, political interests, and social interest was "About right."
- More than half of respondents reported attending at least one professional research and/or networking event and at least one TC sponsored social event in the last year.

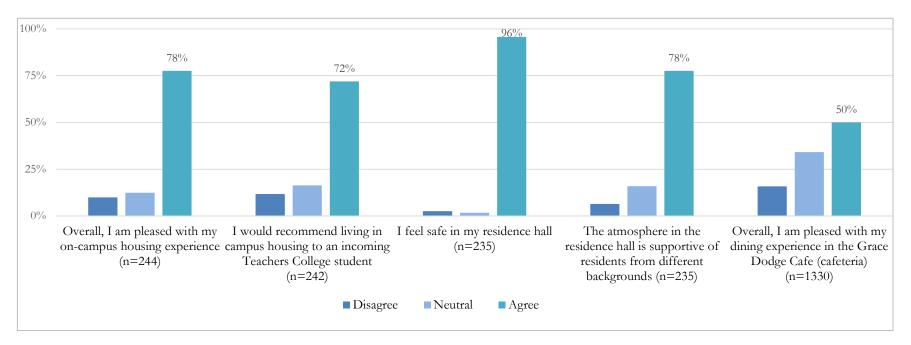
Student Membership in TC clubs

 Teachers College has over 45 student clubs and organizations

 Approximately one-third of respondents reported membership in at least one club. Number of clubs that the respondents are affiliated with



Student Perceptions of TC's Dining and Residential Services



- The majority of survey respondents who live on campus indicated satisfaction with their housing, and also said that they would recommend living on-campus to others.
- Nearly all respondents living on campus indicated that they **felt safe in their residence halls** (96%) and many felt that the **atmosphere in residence halls are supportive of students of different backgrounds** (78%)

